

ITEM #:	QTY:
MODEL #:	
PROJECT NAME:	

3601 S. Banker St. Effingham, IL 62401 • P.O. BOX 609 • Ph: (888) 431-2667 • Fax: (800) 433-2667

PRO-BOWL HAND SINKS FOR SPLASH MOUNT FAUCETS





FEATURES:

- ONE PIECE DEEP DRAWN BOWL
- ALL SINK BOWLS HAVE LARGE LIBERAL RADII CORNERS
- INCLUDES BASKET DRAIN
- SPLASH MOUNT FAUCET HOLES 4" ON-CENTER

CONSTRUCTION:

 BOWL: STAINLESS STEEL TOPS ARE TIG WELDED, EXPOSED WELDS ARE POLISHED TO MATCH ADJACENT SURFACE.

MATERIAL:

- BOWL: TYPE 300 STAINLESS STEEL POLISH, SATIN FINISH
- BRACKET: TYPE 300 STAINLESS STEEL POLISH, SATIN FINISH







PBHS-W-1410-SSL











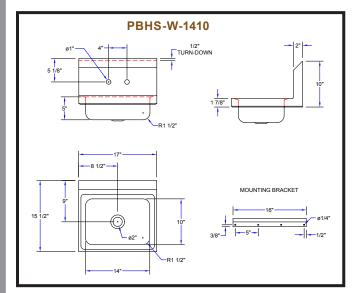
PRO-BOWL HAND SINKS

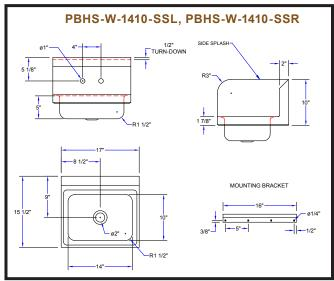
MODEL#	QTY
PBHS-W-1410	
PBHS-W-1410-P	
PBHS-W-1410-SSL	
PBHS-W-1410-SSR	
PBHS-W-1410-SSLR	
PBHS-W-1410-P-SSLR	
PBHS-W-1410-4D	

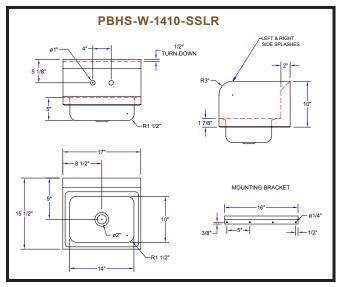
OPTIONAL ACCESSORIES

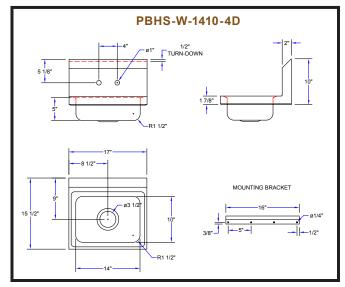
OPTIONAL ACCESSORIES				
DESCRIPTION	QTY			
FAUCETS				
SIDE SPASH				
ADA WRIST BLADES				
TOWEL DISPENSER				
LEVER WASTES				
OVER FLOWS				
P-TRAPS				

DETAILED SPECIFICATIONS









PRO-BOWL HAND SINKS

MODEL#	BOWL SIZE (LxWxD)	DRAIN SIZE	FAUCET LOCATION	SIDE SPLASH
PBHS-W-1410	14" X 10" X 5"	1-7/8"	SPLASH MOUNT: 4" ON-CENTER	N/A
PBHS-W-1410-P	14" X 10" X 5"	1-7/8"	SPLASH MOUNT: 4" ON-CENTER (FAUCET INCLUDED)	N/A
PBHS-W-1410-SSL	14" X 10" X 5"	1-7/8"	SPLASH MOUNT: 4" ON-CENTER	LH
PBHS-W-1410-SSR	14" X 10" X 5"	1-7/8"	SPLASH MOUNT: 4" ON-CENTER	RH
PBHS-W-1410-SSLR	14" X 10" X 5"	1-7/8"	SPLASH MOUNT: 4" ON-CENTER	LH & RH
PBHS-W-1410-P-SSLR	14" X 10" X 5"	1-7/8"	SPLASH MOUNT: 4" ON-CENTER (FAUCET INCLUDED)	LH & RH
PBHS-W-1410-4D	14" X 10" X 5"	3-1/2"	SPLASH MOUNT: 4" ON-CENTER	N/A

SOME UNITS SHIP UNASSEMBLED FOR REDUCED SHIPPING COST. ALL DIMENSIONS ARE TYPICAL. TOLERANCE +/- .500" John Boos & Co. is constantly engaged in a program of improving products and therefore reserves the right to change specifications without prior notice.









