

Pre-Rinse Accessories

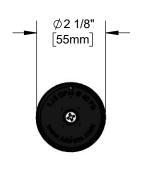
TAG:

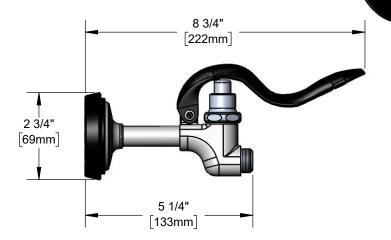
5SV Spray Valve

Architect/Engineering Specifications:

1.15 GPM spray valve, polished chrome plated brass body with rubber bumper and 3/4-14 UN male inlet. Certified to ASME A112.18.1/CSA B125.1, NSF 61-Section 9 and NSF 372. 2019 DOE PRSV - Class II compliant.

Job Name_______Quantity______Variations Specified_______Date_____



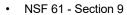


Features & Benefits:

- · Designed for heavy-duty use in industrial kitchens
- 1.15 GPM spray valve
- · Shuts off when handle is released
- 3/4-14 UN male inlet fitting
- Material: Polished chrome plated brass body and rubber bumper

Product Compliance:





- NSF 372 (Low Lead Content)
- 2019 DOE PRSV Class II

Warranty: One Year (Limited)

one real (Emilea)

Performance Data:

Pressure: 20 - 125 psiTemperature: 40 °F - 140 °F

Flow Rate: 1.15 GPM [4.35 L/min] @ 60 psi [4.14 bar]

• Spray Force: 7.5 Ozf [212 Gramf] @ 60 psi [4.14 bar]









