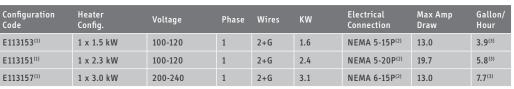
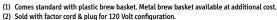
# EXTRACTOR® V+™ COFFEE BREWERS

# CBS-1131V+ Single 3.0L/1.0 Gallon Coffee Brewer **ELECTRICAL CONFIGURATION**





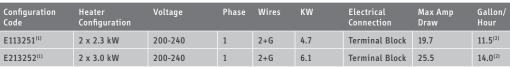
#### WATER

Water Inlet	Water Pressure	Minimum Flow Rate
3/8" Male Flare Fitting	20-75 psig	2 gpm

#### **DIMENSIONS**

Туре	Height	Width	Depth	Weight	Filled Weight
3.0 Liter SETUP					
Product	26 1/4"	11 3/4"	20 3/8"	29 lbs	55 lbs
Shipping	30"	17"	22"	41 lbs	-
1.0 Gallon SETUP					
Product	27 3/4"	11 3/4"	20 1/2"	29 lbs	55 lbs
Shipping	30"	17"	22"	41 lbs	-

## CBS-1132V+ Twin 3.0L/1.0 Gallon Coffee Brewer **ELECTRICAL CONFIGURATION**



(1) Comes standard with plastic brew basket. Metal brew basket available at additional cost.

(2) Based on standard factory settings: 5.5 minute brew time; 0% pre wet; 200°F water. 1 gallon/3.8 liters per batch.

#### WATER

Water Inlet	Water Pressure	Minimum Flow Rate
3/8" Male Flare Fitting	20-75 psig	1 1/2 gpm

#### **DIMENSIONS**

۰	Туре	Height	Width	Depth	Weight	Filled Weight
	3.0 LITER SETUP					
	Product	26 1/4"	19 3/4"	20 3/8"	47lbs	92 lbs
	Shipping	30"	23"	25"	55 lbs	-
1.0 GALLON SETUP						
	Product	27 3/4"	19 3/4"	20 1/2"	47 lbs	92 lbs
	Shipping	30"	23"	25"	55 lbs	-

# Accessories

2 Station Airpot Rack with Drip Tray	A034
3 Station Airpot Rack with Drip Tray	A035
Single Serving Station L4S-10 (S4S-10-1)	n for A147
Twin Serving Station L4S-10 (S4S-10-2)	for A148

Comes with 2.5" legs for 1.0 Gallon dispensers and 3.0L airpot. 1.0" legs specifically for 3.0L airpots sold separately.

Triple Serving Station for L4S-10 (S4S-10-3)	A149	
Airpot Hot Tea Infuser	A112	

Drip Tray - Square A137 1003.00072.00 Brew Basket Clips for Stainless Steel Brew (4 Per Basket Basket Each Needed)

**Brew Baskets** 

13" x 5" Stainless Steel B003218B1 with Black Handle 13" x 5" Stainless Steel Tea Basket with Green B003110G1

13" x 5" Plastic with B014218BN2 Brown Insert



Stainless Steel



13" x 5" Brown Insert

### Paper Coffee Filters

13" x 5" (500 / Case) F002

#### Water Filtration

See page 55

<sup>(3)</sup> Based on standard factory settings: 5.5 minute brew time; 0% pre wet; 200°F water. 1 gallon/3.8 liters per batch.