

# STAINLESS STEEL

# **ECONOMY WORK TABLES**



#### **FEATURES:**

**ELAG** Top is furnished with 1 5/8" sanitary rolled rim on front and rear & square ends. **FLAG** Top is furnished with 1 5/8" sanitary rolled rim on front and square ends, and 1 1/2" backsplash on rear.

**KLAG** Top is furnished with 1 5/8" sanitary rolled rim on front and square ends, and 5" backsplash at rear.

Two hat-channels stud welded under tabletop to reinforce and maintain a level work surface. Aluminum die cast "leg-to-shelf" clamp secures shelf to leg eliminating unsightly nuts and bolts. Undershelf is fully adjustable.

#### **CONSTRUCTION:**

All TIG welded. Exposed weld areas polished to match adjacent surface.

Top is sound deadened.

Roll formed embossed galvanized hat channels are secured to top by means of structural adhesive and weld studs.

Model #

Gussets welded to support hat channels.

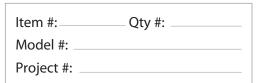
#### **MATERIAL:**

**TOP:** 16 gauge stainless steel type "430" series.

SHELF: 18 gauge galvanized steel.

LEGS: 1 5/8" diameter tubular galvanized steel. Galvanized steel gussets.

1" adjustable plastic bullet feet.







Ft. Model #

Cu.



ies plash	
eries	_

V	KLAG-X Series 5" Backsplash
MADE IN	THE SI

			••••							
18" WIDE		FLAT TOP			1 1/2" SP	LASH		5" SPLA	SH	
	24"	ELAG-182-X	37 lbs.	4	-			-		
	30"	ELAG-180-X	44 lbs.	4	-			-		
	36"	ELAG-183-X	47 lbs.	4	-			-		
	48"	ELAG-184-X	58 lbs.	5	-			-		
	60"	ELAG-185-X	66 lbs.	7	-			-		
	72"	ELAG-186-X	79 lbs.	8	-			-		
24" WIDE	24"	ELAG-242-X	44 lbs.	4	FLAG-242-X	44 lbs.	4	KLAG-242-X	48 lbs.	7
	30"	ELAG-240-X	50 lbs.	4	FLAG-240-X	50 lbs.	4	KLAG-240-X	55 lbs.	7
	36"	ELAG-243-X	56 lbs.	4	FLAG-243-X	56 lbs.	4	KLAG-243-X	61 lbs.	7
	48"	ELAG-244-X	69 lbs.	6	FLAG-244-X	69 lbs.	6	KLAG-244-X	75 lbs.	9
	60"	ELAG-245-X	80 lbs.	7	FLAG-245-X	80 lbs.	7	KLAG-245-X	89 lbs.	11
	72"	ELAG-246-X	95 lbs.	8	FLAG-246-X	95 lbs.	8	KLAG-246-X	102 lbs.	13
	84"	ELAG-247-X	108 lbs.	10	FLAG-247-X	108 lbs.	10	KLAG-247-X	117 lbs.	15
	96"	ELAG-248-X*	112 lbs.	11	FLAG-248-X*	112 lbs.	11	KLAG-248-X*	137 lbs.	17
	24"	ELAG-302-X	49 lbs.	5	FLAG-302-X	49 lbs.	5	KLAG-302-X	53 lbs.	8
DE	30"	ELAG-300-X	56 lbs.	5	FLAG-300-X	56 lbs.	5	KLAG-300-X	61 lbs.	8
	36"	ELAG-303-X	64 lbs.	5	FLAG-303-X	64 lbs.	5	KLAG-303-X	69 lbs.	8
MID	48"	ELAG-304-X	79 lbs.	7	FLAG-304-X	79 lbs.	7	KLAG-304-X	84 lbs.	11
	60"	ELAG-305-X	95 lbs.	8	FLAG-305-X	95 lbs.	8	KLAG-305-X	101 lbs.	13
30"	72"	ELAG-306-X	110 lbs.	10	FLAG-306-X	110 lbs.	10	KLAG-306-X	117 lbs.	16
	84"	ELAG-307-X	125 lbs.	12	FLAG-307-X	125 lbs.	12	KLAG-307-X	133 lbs.	18
	96"	ELAG-308-X*	131 lbs.	13	FLAG-308-X*	131 lbs.	13	KLAG-308-X*	140 lbs.	20
36" WIDE	36"	ELAG-363-X	73 lbs.	6	FLAG-363-X	73 lbs.	6	-		
	48"	ELAG-364-X	92 lbs.	8	FLAG-364-X	92 lbs.	8	-		
	60"	ELAG-365-X	111 lbs.	10	FLAG-365-X	111 lbs.	10	-		
	72"	ELAG-366-X	130 lbs.	12	FLAG-366-X	130 lbs.	12	-		
	96"	ELAG-368-X*	158 lbs.	15	FLAG-368-X*	158 lbs.	15	-		

Cu.

Ft.

WT.

All 8 ft. Tables Provided With 6 Legs



Customer Service Available To Assist You 1-800-645-3166 8:30 am - 7:00 pm E.S.T.

For Orders & Customer Service:

Email: customer@advancetabco.com or Fax: 631-242-6900

For Smart Fabrication™ Quotes:

Email: smartfab@advancetabco.com or Fax: 631-586-2933


Cu.

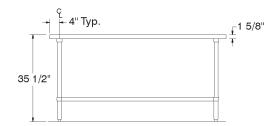
Ft.

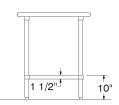
WT.

TOL ± .500" ALL DIMENSIONS ARE TYPICAL


# **ELAG SERIES - Flat Top**

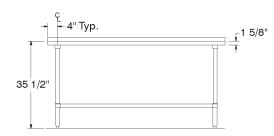


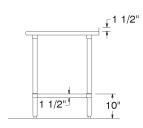




# FLAG SERIES - 1 1/2" Backsplash







# KLAG SERIES - 5" Backsplash

