

Built-In Full-Size Uninsulated Heated Wells - UR, C-UR **Fabricator Components**


Models: HWBLRT-FUL, -FULD, HWBLRN-FUL, -FULD HWBRT-FUL, -FULD, HWBRN-FUL, -FULD HWBHRT-FUL, -FULD, HWBHRN-FUL, -FULD

Hatco's Built-In Full-Size Uninsulated UR and C-UR Heated Wells are recognized as having UL components that hold hot food products at safe serving temperatures, plus have the added benefit of allowing fabricators the freedom to design their own steam tables. The rugged, quality construction ensures that Hatco Heated Wells will last through the rigors of commercial use.

Standard features

- Rectangular Full-Size Uninsulated Heated Well in top or bottom
- Thermostatic or infinite controls available (Not available on 120V High Watt)
- Without conduit and control box enclosure
- Available with or without a drain
- 50% larger drain with flat screen simplifies cleaning and holds pans level
- Low (120V only), Standard and High Watt
- Thicker stainless steel construction and solid brazed joints for durability
- Easy service access to heating elements and thermostats
- EZ locking hardware for quick installation

Project _	
Item #	
Quantity	



Options (available at time of purchase only)

- ☐ Additional Power Supply Lead Wire in 1' (305 mm) increments for "RN" (Infinite Control) Components (Lead Wire only - Conduit not included)
- ☐ Thermostat with 6' Capillary for RT Components (Theromstat only - Conduit not included)
- Pan Corners (In lieu of standard round pan corners) ☐ Square Pan Corners

Accessories

Rectangular	Full-Size Stair	าless St	eel Food	l Pans:

- ☐ Third-Size (2.5" [64 mm] H) ☐ Half-Size (2.5" [64 mm] H)
- ☐ Full-Size (2.5" [64 mm] H) ☐ Full-Size (4" [101 mm] H) ☐ Full-Size (6" [152 mm] H)

Round Food Pans:

□ 4-Quart (4-Liter) □ 7-Quart (7-Liter)

Hinged Lid for Round Pans:

□4-Quart (4-Liter) □7-Quart (7-Liter)

Notched Lid for Round Pans:

□ 4-Quart (4-Liter) □ 7-Quart (7-Liter)

Stainless Steel Wire Trivets:

☐ Half-Size ☐ Full-Size

Adapter to convert warmers to hold Round Pans

☐ Holds three 4-Quart (4-Liter) Inserts ☐ Holds two 7-Quart (7-Liter)

Support Bars:

□ 12" (305 mm) □ 20" (508 mm)

Mounting Kit for:

☐ Combustible countertops ☐ Thicker countertops

□¾" Ball Valve for unit with Drains

□¾" Gate Valve for unit with Drains

 \square Heated Well Remote Handle for $\frac{3}{4}$ " Drains (requires a Ball or Gate Valve)

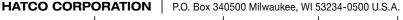












^{*}Fabricator will need to obtain UL approvals.



Built-In Full-Size Uninsulated Heated Wells — UR, C-UR Fabricator Components

Models : HWBL-FUL, -FULD, HWB-FUL, -FULD, HWBH-FUL, FULD,

"RT" added to model name indicates unit with thermostat control, lit rocker switch and 36" (914 mm) capillary (ex. HWBRT-FUL).
"RN" added to model name indicates unit with infinite switch control, pilot light and 36" (914 mm) lead (ex. HWBRN-FUL).

Ordering Instructions

(Please specify the following with each order)

1. Desired Voltage: 120, 208 or 240V

(export voltage available)

2. Base Size of Heated Well:

Rectangular: Full (12" x 20" [305 x 508 mm])

3. Pan Corners

A. Round (Standard)

B. Square

4. Drain (With or without)

5. Mounting Style

A. Top Mounted

B. Bottom Mounted

6. Wattage

A. High Watt

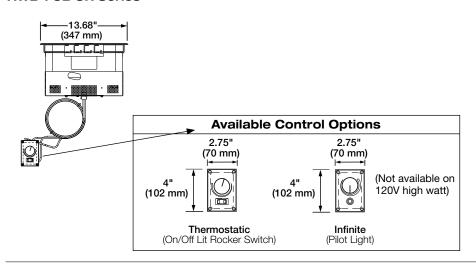
B. Standard Watt

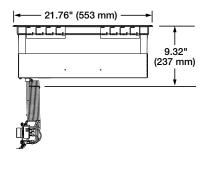
C. Low Watt (120V only)

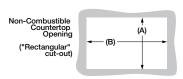
7. Agency:

 A. UR and C-UR (UL recognized – Conduit and control enclosures not included). Fabricators will need to obtain approvals

HWB-FUL-UR Series

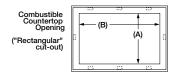






Cutout Dimensions for Non-Combustible Countertops

Model	Minimum Width (A)	Maximum Width (A)	Minimum Depth (B)	Maximum Depth (B)	
HWB-FUL	12.625" (321 mm)	12.94" (328 mm)	20.625" (524 mm)	20.94" (531 mm)	



Cutout Dimensions for Combustible Countertops

Model	Minimum Width (A)	Maximum Width (A)	Minimum Depth (B)	Maximum Depth (B)	
HWB-FUL	14" (356 mm)	14.25" (362 mm)	22" (559 mm)	22.25" (565 mm)	

Control Box Opening



Cutout Dimensions for Control Boxes

Control Box	Width (A)	Height (B)	
T-Stat Control	2.125" (54 mm)	3.375" (86 mm)	
Infinite Control	2.125" (54 mm)	3.375" (86 mm)	



Built-In Full-Size Uninsulated Heated Wells — UR, C-UR Fabricator Components

Models : HWBL-FUL, -FULD, HWB-FUL, -FULD, HWBH-FUL, FULD,

"RT" added to model name indicates unit with thermostat control, lit rocker switch and 36" (914 mm) capillary (ex. HWBRT-FUL). "RN" added to model name indicates unit with infinite switch control, pilot light and 36" (914 mm) lead (ex. HWBRN-FUL).

Full-Size Rectangular Uninsulated Models — UR, C-UR Fabricator Components

The shaded areas contain electrical information for International models only

Ħ	Model*	Dimensions (Width x Depth x Height)	Volts [●] (Single Phase)	Watts	Amps	Optional Contro	ol Configurations	Ship Weight
Low Watt	HWBLRT-FUL, HWBLRT-FULD HWBLRN-FUL HWBLRN-FULD (Top or Bottom Mount)	13.68" x 21.76" x 9.32" (347 x 553 x 237 mm)	120	750	6.3	Thermostatic	Infinite	21 lbs. (10 kg) 20 lbs. (9 kg) 20 lbs. (9 kg) 24 lbs. (11kg)
<u>a</u>	HWBRT-FUL HWBRT-FULD HWBRN-FUL		120 10.0	10.0	(ON/OFF lit rocker switch)	(control with pilot light)	19 lbs. (9 kg)	
		13.68" x 21.76" x9.32" (347 x 553 x 237 mm)	208	1200	5.8	TOCKEI SWITCH)	pilot light)	20 lbs. (9 kg) 19 lbs. (9 kg) 20 lbs. (9 kg)
_	HWBRN-FULD		240		5.0			
Star	(Top or Bottom Mount)		220	1200	5.5			
			240	1200	5.0			
Ħ	HWBHRT-FUL HWBHRN-FULD HWBHRN-FUL HWBHRN-FULD (Top or Bottom Mount)		120		13.8		Not Available	21 lbs. (10 kg)
Jł.		13.68" x 21.76" x 9.32" (347 x 553 x 237 mm)	208	1650	7.9	Thermostatic (ON/OFF lit Infinite rocker switch) (control with	18 lbs. (8 kg) 21 lbs. (10 kg)	
			240		6.9			20 lbs. (9 kg)
			220	1650 7.5 6.9	7.5	100KG SWITGH)		
			240		6.9			

[&]quot;RT" added to model name indicates unit with thermostat control, lit rocker switch and 36" (914 mm) or 72" (1829 mm) capillary.

PRODUCT SPECS Built-In Full-Size Uninsulated Heated Wells

The Built-In Rectangular Uninsulated Heated Well – UR, C-UR Fabricator Components with rounded or square corners shall be a Model....as manufactured by the Hatco Corporation, Milwaukee, WI 53234 U.S.A.

The Built-In Uninsulated Rectangular Heated Well shall be rated atwatts,volts, and beinches (millimeters) in overall width and beinches (millimeters) in overall depth. It shall consist of stainless and aluminized steel housing with a metal sheathed heating element, EZ locking hardware for installation, and a remote thermostat with lighted power switch. Models with a drain consist of a 34" NPT drain.

Options may include additional supply lead wires for RN Components, thermostat with 6' Capillary for RT Components and square pan corners in lieu of round pan corners.

Accessories may include stainless steel mounting kit, adapter tops, support bars, food pans, remote handle and valves.

Warranty consists of 24/7 parts and service assistance (US and Canada only)

HATCO CORPORATION | P.O. Box 340500 Milwaukee, WI 53234-0500 U.S.A. | (800) 558-0607 | (414) 671-6350

www.hatcocorp.com | support@hatcocorp.com | Find a Hatco Rep | Image Library | Document Library | Patents | Chat

[&]quot;RN" added to model name indicates unit with infinite switch control, pilot light and 36" (914 mm) leads. Additional lengths available in one foot (305 mm) increments.

[•] CE Mark not available.