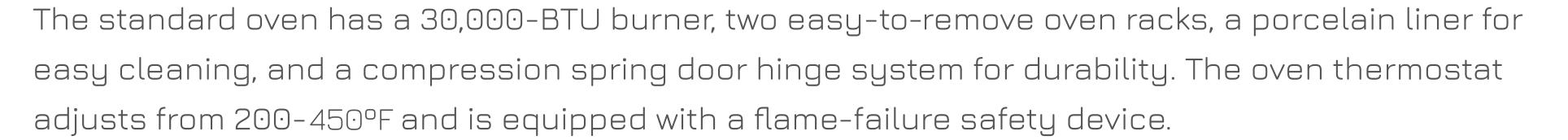
# 

# Commercial Gas Range 6 Burners - 1 Oven

Model #: MR6-C-S-3

This commercial gas range has powerful Planck 30,000-BTU cast iron burners. Each burner has a lift-off head, an individual pilot light, a heavy-duty 12-inch by 12-inch removable cast iron grate, and an instant-light control knob. It has a stainless steel front, 24.75-inch flue riser and shelf, 4 casters (2 locking) and a ¾" NPT gas connection.



Not suitable for installation in non-commercial or residential applications.

#### Product Details


#### Standard Features

- 30,000 BTU Planck cast iron burners
  - Lift-off heads
  - Instant-light control knobs
  - Heavy-duty 12" x 12" removable cast iron grates
- Includes 4" swivel casters (2 locking)

#### Construction

- Heavy-duty steel frame
- Stainless steel front
- Stainless steel 24.75" flue riser and shelf
- Removable crumb tray under the top burners
- 3/4" rear NPT gas connection

#### Certifications



## Warranty

1 year parts & labor

#### Oven

- 30,000 BTU oven burner
- Flame-failure safety device
- Thermostat adjustable from 200-450°F
- Door liner is coated in nano-porcelain
- Cool-to-touch stainless steel door handle
- Includes 2 removable, adjustable oven racks
- Holds full-size sheet pans

MOTAK reserves the right to make changes to the design or specifications without prior notice.



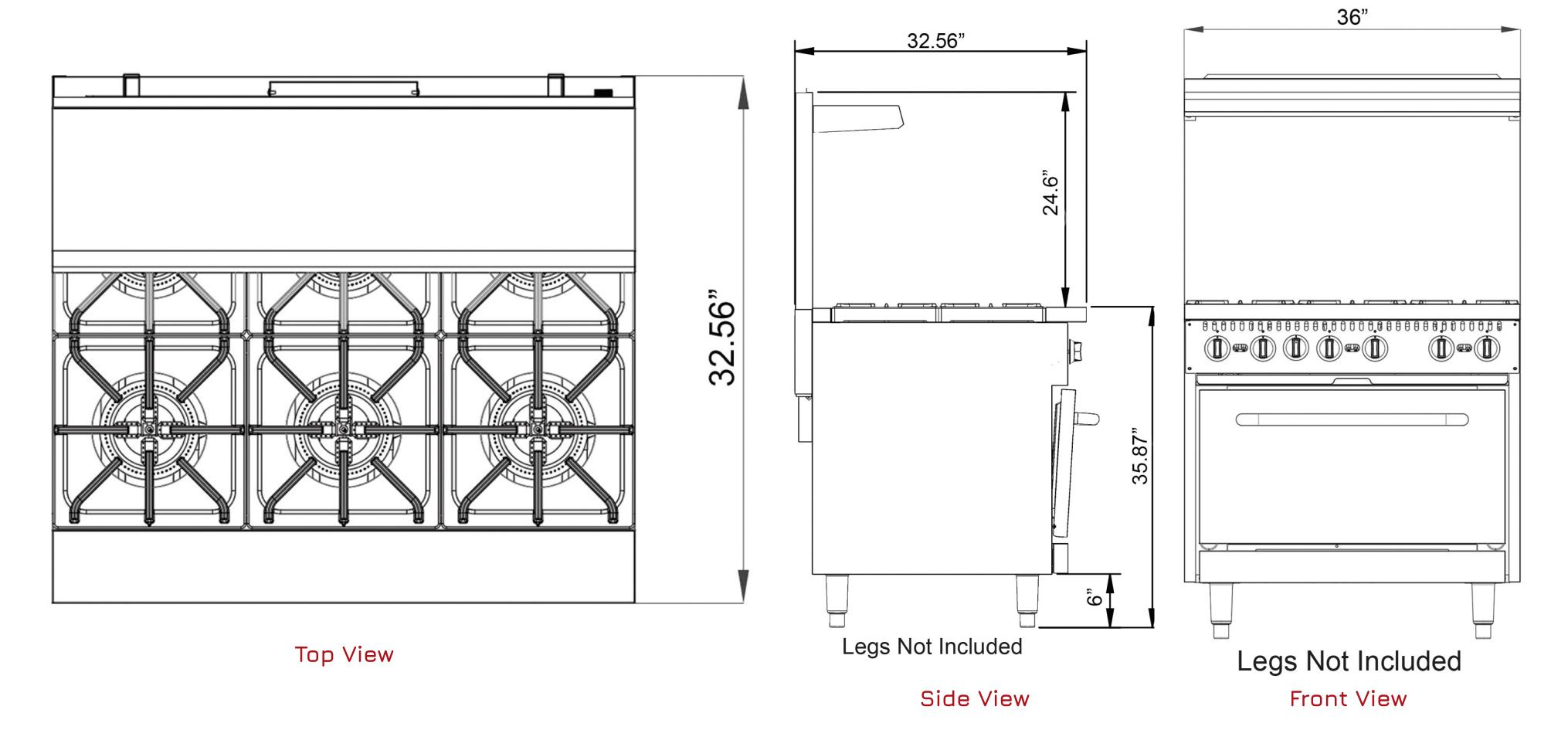


## Model #: MR6-C-S-3

## Commercial Gas Range 6 Burners - 1 Oven

#### Plan View

- · A pressure regulator is provided with this unit.
  - · Natural Gas 4.0" W.C.
  - Propane Gas 10.0" W.C.
- Rear Gas Connection ¾" NPT



## Specifications:

	Model	Burners	External Dimensions			Internal Oven Dimensions			BTU	BTU	Total	Crated
			Width	Depth	Height	Width	Depth	Height	(Per Burner)	(Per Oven)	BTU	Weight (lbs)
	MR6-C-S-3	6	36"	32.56"	60.5"	26.8"	25.8"	13.7"	30,000	30,000	210,000	455 lbs.

Not suitable for installation in non-commercial or residential applications.

