BOTTOM MOUNT UPRIGHT REACH-IN DUAL TEMP BOTTOM MOUNT CONDENSING UNIT



EBWRFH2





EB Series

Refrigeration System

- · Bottom mounted, self-contained condensing unit uses environmentally friendly, EPAcompliant R290 refrigerant with zero (0) Ozone Depletion Potential (ODP) and three (3) Global Warming Potential (GWP).
- · Electronically commutated (ECM) fan motors achieve rapid cooling with less energy consumption.
- · Full-length air duct and airflow guard ensure optimal cold air circulation.
- · Time-initiated and temperature-terminated auto defrost heater for freezers. Air defrost for
- · Large capacity, corrosion-resistant condenser and evaporator coils.
- Self-maintaining, energy-efficient condensate drain pan requires no external drains or electric heaters.
- · High performance, auto-reverse condenser fan motor supports compressor ventilation and condenser coil cleaning.
- · Pressure relief devices allow rapid cabinet re-entry.
- · Pre-wired and ready to plug, 115V/60Hz/1Ph, NEMA 5-15P.

Cabinet Construction

- · Heavy duty stainless steel interior / exterior with rounded corners for a hazard-free workspace.
- · Insulated interior wall between refrigerator and freezer compartments.
- · Galvanized steel top, bottom and rear.
- · 2.5" thick high density polyurethane insulation.
- · Deeper cabinet interior for more storage options.
- · Four 5" swivel casters with locks on front set. Leg stabilizers standard.

· Energy efficient silicone coated and shatter-proof LED lighting provides bright, high color illumination with low heat output.

Doors

- · Heavy duty stainless steel interior / exterior.
- · 2.5" thick high density polyurethane insulation.
- · Frame heaters prevent exterior moisture build up.
- · Self-closing with adjustable torsion system for a positive seal.
- · Snap-in magnetic door gasket make cleaning and replacement an easy process.
- · High strength, recessed door handles.
- · Pre-installed door locks keep your items safe from theft.
- · Field reversible.

Shelving

- · Epoxy coated, steel wire shelves (see table for quantity).
- · Height adjustable stainless steel clips.

Temperature Control

- · Multi-function digital controller with easy to read LED display.
- · Factory preset temperature, 35°F for refrigerators and -4°F for freezers. Temperature setting range from 33°F to 54°F for refrigerators and -10°F to 54°F for freezers.
- · R290 models include audible overheat protection alarm for compressor and condenser coil.

Options

- · Additional shelving.
- · 3.5" 6" height-adjustable and interchangeable legs.
- · Left hinged door.
- · Mounting rack assembly for standard full-size sheet pans.





















Туре	Doors	Capacity Cu. Ft.	Shelves	Refrigerant	НР	Power V-Hz-Ph	Amps	Crated Weight	Exterior Dimensions		
									L	D	H*
DUAL	2(H)	11(R) 11(F)	2	R-290	1/2	115-60-1	5	341 lbs	29.25"	33.125"	77"

BOTTOM MOUNT UPRIGHT REACH-IN DUAL TEMP BOTTOM MOUNT CONDENSING UNIT



EBWRFH2

EB Series

DIMENSIONAL DATA

	L	29.25 in.	
External Dims.	D	33.125 in.	
	H*	77 in.	
Crated Weight	341 lbs.		
Doors/Drawers/	2(H)		
Max Weight Sup	port	-	

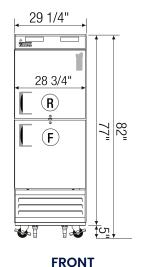
STORAGE DATA

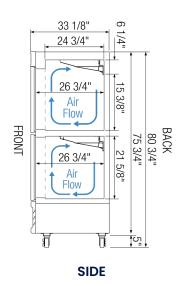
Net Capacity Cu. Ft. 🟲	11(R) 11(F)
Shelves	2
Barrels	-
20 oz. Bottles	-
12 oz. Bottles	-
12 oz. Cans	-
8" Mugs	-
# of Pans (Top)	-
# of Pans (Drawer)	-
Dividers	-
Trays	-

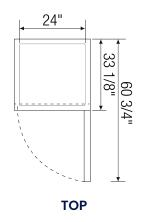
ELECTRICAL DATA

Voltage	115-60-1
Full Load Amperage	5A
Feed Wires w/ Ground	3
Cord Length	9ft
NEMA Plug Type	(i) NEMA 5-15P

PLAN VIEW







REFRIGERATION DATA

Compressor	Bottom
Refrigerant	R-290
Compressor HP	1/2
BTU/HR [†]	3435

KEY

D L H FD SD GD	Door Lid Half Door Full Door Solid Door Glass Door		R REF F FRZ DUAL DR	Refriger Refriger Freezer Freezer REF/FRZ Drawer	,	
		Elevation	Right	Plan	3D	Back
KCL						

ACCESSORIES & OPTIONS

- Additional Shelving
- AJL03-00
- Left Hinged Door
- SMRA01-00
- Contact Everest Refrigeration for more information.
- Interchangeable Leg for Caster (Optional)
- Contact Everest Refrigeration for more information.
- Sheet Pan Mounting Rack Assembly (Qty. 2 Bottom-Support Tray